RETIREMENT & BUDGETING

BROUGHT TO YOU BY





BUDGETING

FOR RETIREMENT IS ESSENTIAL

In fact, it will allow you to relax and enjoy life!

Creating a retirement budget can significantly enhance your peace of mind and reduce financial stress during your golden years.



By carefully planning your finances, you can avoid the common pitfall of depleting your savings too quickly.

How do you budget for retirement?

Determine how much income per month you'll have in retirement from all sources. Then add up all your monthly expenses.

Your income needs to exceed your expenses

If it's the other way around, you'll need to make adjustments like cutting expenses or finding more income such as a part-time job.

With just a few straightforward steps, you can develop a budget that meets your obligations while still allowing for plenty of enjoyment

1 Add up your income sources



ADD UP YOUR INCOME SOURCES

- First, add up all your retirement savings, including 401(k) and IRA plans, as well as any non-registered accounts
- If you're a business owner, include assets from the sale of your business
- Next, divide your total savings by the number of years you expect to be retired to estimate your annual income from savings
- Then divide this annual amount by 12 to determine your estimated monthly income from savings





ADD UP YOUR INCOME SOURCES

- Next, add up all your sources of monthly retirement income, such as company pension plans and Social Security
- Combine this figure with your estimated monthly income from savings to get your total estimated monthly income
- Tracking every source of retirement income will give you a full picture of the budget you're working with

2 Identify your expenses



- You have the most control over your spending
- In retirement, it might be tempting to dip into your sizable nest egg to start checking items off your bucket list
- However, overspending can be financially risky, since your savings need to last for decades

To create your retirement budget, start by gathering the following items:

- Bank account statements for the last 6 to 12 months
- Credit card statements for the last 6 to 12 months
- The last 2 pay stubs, if you or your spouse is still employed
- Last year's tax return

Review these documents to identify all of your recurring monthly, quarterly and annual payments



Divide your expenses into the following categories:

ESSENTIAL SPENDING

This category of spending includes food, clothing, housing, utilities, transportation and healthcare

DISCRETIONARY MONTHLY EXPENSES

These include things you receive a monthly bill for, including cable TV, streaming services, gym memberships, cellphone plans and other subscriptions

REQUIRED NON-MONTHLY EXPENSES

Bills for property taxes, insurance premiums, auto registration and home warranties may arrive once a year—add up these periodic expenses and divide by 12 to calculate their monthly cost to include in your budget

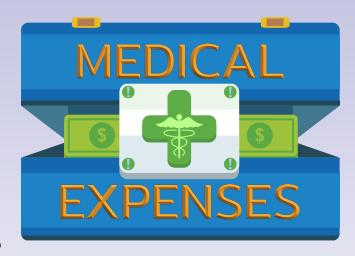
- Use lined paper or a spreadsheet to account for the timing of expenses
- List the months, January through December, across the top in separate columns; down the left side of the spreadsheet, list each expense on a separate line
- If your utility bill runs an average of \$200 a month, put \$200 in each monthly column
- For Christmas gifts, if you spend about \$500 a year, divide the \$500 in two and put half each in November and December
- Do this for each expense item, then find the sum for each month these are your fixed costs

Account for healthcare costs



ACCOUNT FOR HEALTHCARE COSTS

- If your employer has been covering your health insurance premiums, you may need to shoulder this expense after retirement
- If you retire before age 65, you'll need to explore available healthcare coverage options before Medicare kicks in

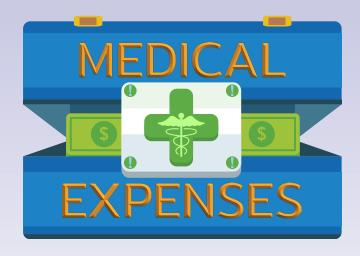


 Shop for plans now to estimate costs, and include this monthly expense in your budget



ACCOUNT FOR HEALTHCARE COSTS

- Be sure to account for dental, vision and hearing care
- Add these costs to your budget as well
- Also, estimate other health-related expenses, such as medication, to ensure you have a complete healthcare picture when creating your retirement budget



4 Don't forget about fun



DON'T FORGET ABOUT FUN

 Discretionary spending is the flexible part of your budget that includes all the fun activities like travel, outings with grandkids, sports and other entertainment



 Love dining out, or dreaming of an annual cruise? Estimate how much you'd like to spend on these enjoyable activities and include them in your budget



DON'T FORGET ABOUT FUN

- Consider how your hobbies and lifestyle might change, as this could impact your spending—if you're married, have your spouse do the same
- If you plan to spend your newfound free time on expensive hobbies, ensure you account for that in your budget



 Think about adjustments you might be willing to make to free up money for these activities; the trade-off could be worth it

5 Calculate fixed vs. flexible costs

CALCULATE FIXED VS. FLEXIBLE COSTS

Now that you've gathered all your expected costs, determine how much is fixed and how much is flexible:

- 1. Total all your fixed expenses
- 2. Total all your discretionary expenses separately
- 3. Divide your fixed expenses by your total expenses

CALCULATE FIXED VS. FLEXIBLE COSTS

- What percentage of your retirement income will go toward fixed expenses?
- Does this align with your plans for how you want to spend your time in retirement?
- If you have large monthly obligations like house and car payments, consider whether a lifestyle change is necessary



CALCULATE FIXED VS. FLEXIBLE COSTS

- If you own a house, think about downsizing to boost your nest egg or moving to an area with a lower cost of living to stretch your money further
- For other expenses, shop around for the best deals, use senior discounts or take on DIY projects instead of hiring help whatever it takes to increase your financial flexibility



As a general rule, if you want more fun in retirement, find ways to lower your fixed expenses to free up more funds for the activities you enjoy most

Adjust and monitor regularly

Planning isn't a set-itand-forget-it task

Regularly review and adjust your budget to reflect changes in expenses, market conditions and personal circumstances.


Annual check-ins can help you stay on track

Remember, the goal is to make your money last as long as you do while enjoying the fruits of your lifelong labor.

SEEK PROFESSIONAL ADVICE

Consulting a financial advisor can provide valuable guidance to help you navigate these decisions effectively

BROUGHT TO YOU BY



Sources: The Balance, Canada Life Investment Management

It's a Money Thing is a registered trademark of Currency Marketing

